ا**لبنك التجاري للخدمات المالية (ذ.م.م.)** ص.ب ٢٣٢٣، الدوحة، قطر هاتف: ٩٧٢٢ ع٩٧٤ + فاكس : ٩٧٧٨ ع٩٤٤ ع٩٧٨+



June 15, 2023

GLOBAL MARKETS

Indices	Closing	Cha	nge	Performance	
illuices	Level	Value	(%)	MTD (%)	YTD (%)
Global					
S&P 500	4,372.6	3.6	0.1	3.6	13.9
Dow Jones Ind. Average	33,979.3	(232.8)	(0.7)	2.8	2.5
Nasdaq 100	15,005.7	104.8	0.7	3.9	37.2
FTSE 100	7,602.7	8.0	0.1	1.5	2.0
DAX 30	16,310.8	80.1	0.5	2.9	17.1
CAC 40	7,328.5	37.7	0.5	2.7	13.2
BIST 100	5,360.8	(68.3)	(1.3)	8.1	(2.7)
Nikkei	33,502.4	483.8	1.5	7.6	28.4
Hang Seng	19,408.4	(113.0)	(0.6)	6.5	(1.9)
Shanghai Composite	3,229.0	(4.7)	(0.1)	0.8	4.5
BSE Sensex	63,228.5	85.4	0.1	1.3	3.9
GCC					
QE Index	10,291.8	76.1	0.7	0.8	(3.6)
Saudi Arabia (TASI)	11,533.0	119.2	1.0	4.7	9.4
UAE (ADX)	9,392.6	41.3	0.4	0.3	(8.0)
UAE (DFM)	3,717.1	4.4	0.1	3.8	11.4
Kuwait (KSE)	6,974.2	48.9	0.7	2.8	(4.4)
Oman (MSM)	4,687.1	(9.6)	(0.2)	1.2	(3.8)
Bahrain (BAX)	1,958.1	3.5	0.2	0.0	3.3
MSCI GCC	694.7	6.3	0.9	3.4	0.2
Dow Jones Islamic	5,668.5	(5.4)	(0.1)	3.8	17.2
Commodity					
Brent (USD/bbl)	73.2	(1.1)	(1.5)	0.7	(10.8)
WTI (USD/bbl)	68.3	(1.2)	(1.7)	0.3	(11.3)
Natural Gas (USD/mmBTU)	2.3	0.0	0.1	3.4	(41.3)
Gold Spot (USD/t oz.)	1,955.3	10.7	0.6	(0.4)	6.3
Copper (USD/lb)	3.9	0.0	1.0	6.5	2.7

QATAR MARKET OVERVIEW

GCC Fundamentals	P/E (x)	P/B (x)	Dividend Yield (%)	Value Traded (USD mn)
Qatar All Share	11.8	1.2	4.5	148.0
DSM 20	11.8	1.2	4.8	104.8
Saudi Arabia (TASI)	18.3	2.2	3.1	1,896.6
UAE (ADX)	15.6	2.3	2.3	248.5
UAE (DFM)	9.3	1.3	4.7	133.6
Kuwait (KSE)	16.1	1.4	3.2	305.6
Oman (MSM)	10.1	0.8	4.9	6.5
Bahrain (BAX)	9.0	0.9	5.5	1.6

Source: Refinitiv Eikon							
Qatar Trading Activity	Close	1D Ch	ange	Perfori	mance	Vol.	P/E
	Price	Value	(%)	YTD (%)	YTD YoY (%) (%)		TTM
Top Gainers							
LESHA BANK	1.4	0.1	10.0	23.9	3.8	24,493.8	20.6
INMA HOLDING	5.7	0.3	4.7	37.7	(7.2)	4,266.4	68.1
SALAM INTL INV	0.7	0.0	4.2	17.3	(23.9)	26,125.2	15.1
EZDAN HOLIDING	1.2	0.0	3.8	15.1	(7.7)	13,026.0	1,265.9
QATAR OMAN INV	0.7	0.0	3.1	27.8	(12.1)	2,348.6	73.2
Top Losers							
QAT GER MED DE	2.4	(0.0)	(1.6)	87.8	20.1	3,835.0	275.8
MANNAI CORP	5.8	(0.1)	(1.3)	(23.0)	(35.1)	772.2	NA
QA NAT CEMENT	4.1	(0.0)	(8.0)	(15.5)	(19.2)	65.0	12.5
QATAR ALUMINIU	1.5	(0.0)	(0.5)	(3.8)	(24.6)	22,824.8	10.6
QATAR FUEL CO	16.1	(0.1)	(0.5)	(10.5)	(11.2)	843.9	15.5

Source: Refinitiv Eikon; Note: Prices are in local currency.

MARKET COMMENTARY

Global

US stocks ended mixed on Wednesday after the Federal Reserve kept US interest rates unchanged but signaled in new economic projections that borrowing costs will likely rise by another half of a percentage point by the end of this year. The DJIA was down 0.7%, the S&P 500 gained 0.1% and Nasdaq 100 added 0.7%.

European shares rose, supported by banks and miners, ahead of a broadly priced-in pause in interest rate hikes by the US Federal Reserve. The pan-European STOXX 600 index closed 0.4% higher.

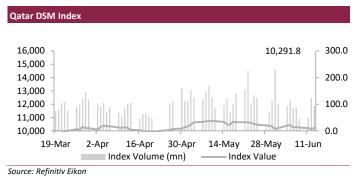
The Nikkei index jumped 1.5%, tracking an upbeat session on Wall Street, with Toyota Motor surging as investors scooped up index heavyweights amid a weaker JPY. Chinese stocks moved higher, while Hong Kong shares seesawed in a narrow range, as investors anticipated more rate cuts and policy stimulus to support the country's economic recovery.

GCC

Most stock markets in the Gulf ended higher on Wednesday as investors awaited the outcome of the US Federal Reserve's monetary policy meeting. Saudi Arabia's benchmark index advanced 1%, buoyed by a 2.2% rise in Dr Sulaiman Al-Habib Medical Services and a 1.1% increase in Al Rajhi Bank. Dubai's main share index edged 0.1% higher, helped by a 1.8% gain in Emaar Properties. The Abu Dhabi index closed 0.4% higher.

Qatar

Qatar's benchmark index gained 0.7%, help by the Lesha Bank up (10%) and the Inma Holding (+4.7%) were the top gainer of the day. Out of the 46 traded stocks, 29 advanced,13 declined and 4 remained unchanged. Total traded volume in the market was higher than the previous trading session. The Insurance index up 1.2% and the Banks and Financial Services index advanced by 1.1%.



QE Sector Indices	Closing Level	1D Change (%)
Banks & Financial Services	4,338.0	1.1
Consumer Goods & Services	7,818.0	(0.0)
Industrials	3,829.5	0.7
Insurance	2,457.7	1.2
Real Estate	1,564.4	0.5
Telecoms	1,614.2	0.6
Transportation	4,734.6	0.3
Source: Refinitiv Eikon		

Qatar Trading Summary	Buy (%)	Sell (%)
Qatari Individuals	38.5	39.9
Qatari Institutions	30.1	28.5
Qatari – Total	68.7	68.4
Foreign Individuals	18.4	16.4
Foreign Institutions	12.9	15.3
Foreign – Total	31.3	31.6

Source: Qatar Exchange

Tel: +974 4449 5522 Fax: +974 444 19578 **البنك التجاري للخدمات المالية (ذ.م.م.)** ص.ب ٢٣٢٣، الدوحة، قطر هاتف: ٩٧٢٢ ع٩٧٤ + فاكس: ٩٧٧٨ ع٩٧٤ +



June 15, 2023

GLOBAL NEWS

- May's US producer price decrease was more than anticipated due to lower prices for food and energy products, which suggested that inflationary pressures were easing across the economy and would eventually bring relief to consumers. (Source: Reuters)
- ▶ The US central bank responded to a stronger-than-anticipated economy and a slower decrease in inflation by maintaining interest rates while indicating in fresh economic predictions that borrowing costs will likely rise by another half of a percentage point by the end of this year. (Source: Reuters)
- According to figures that indicated modest growth rather than recession, retailers and the film industry assisted Britain's economy in edging ahead in April despite declines in manufacturing and construction. (Source: Reuters)
- German Economy Minister Robert Habeck pledged to go to all lengths to protect the nation's steel industry by assisting in the decarbonization of its manufacturing processes, putting his full support behind the industry after weeks of uncertainty. (Source: Reuters)
- Goldman Sachs raised its inflation estimates for Japan, pushing them higher than the central bank's predictions and thus ruling out the chance of price rise dropping below 2% in the near future. (Source: Mainichi)
- Regional tourism in Japan must change to become a more lucrative sector because of personnel shortages and low productivity brought on by the post-pandemic surge in demand. (Source: Reuters)
- Business executives and industry experts recently spoke with the website China Daily about how infrastructure linkages and logistics are likely to significantly promote China's economic growth by luring international investment. (Source: Cina Daily)
- According to analysts, China's capital market will be crucial in boosting the vitality of developing Chinese technology enterprises, fostering the nation's technical development, and fostering high-quality economic growth. (Source: China Daily)
- China's central bank is widely expected to cut the borrowing cost of medium-term policy loans for the first time in 10 months, after it lowered two key short-term policy rates, a Reuters poll showed. (Source: China Daily)

GCC NEWS

- The UAE will rank as the second most popular place in the world for HNWI migration in 2023 with a projected influx of about 4,500mn. According to a recent research, Australia is the most popular location, with 5,200mn selecting it as their residence worldwide. (Source: Zawya)
- According to the most recent data from the UAE Central Bank, savings deposits in the banking industry, excluding interbank accounts, topped AED 263bn at the end of March 2023. Statistics from the Central Bank revealed that monthly growth in savings deposits was 7.4%. (Source: Zawya)
- The General Administration of Customs Abu Dhabi and the Abu Dhabi Department of Economic Development have signed a service level agreement with Maqta Gateway, the digital division of AD Ports Group and a member of the digital industry. (Source: Zawya)
- In order to establish a portfolio of properties worth up to JPY 80bn (USD 572mn), Abu Dhabi state investor Mubadala has launched a joint venture with Proprium Capital Partners and Manulife Investment Management, according to Mubadala and Proprium. (Source: Zawya)
- The Q1-23 saw a new peak for total net profits for listed banks in the GCC nations, mostly due to a sharp quarterly gain in non-interest

- revenue that more than offset a fall in interest income in Qatar and Kuwait. The Q1 saw a remarkable 17.2% growth in non-interest income. (Source: Zawa)
- A petroleum supply center costing SAR 2bn (USD 533mn) will be constructed by the Saudi Port Authority. According to a tweet from the port administration, MAWANI and the Ministry of Energy have signed a contract to create an integrated bunkering center in the King Fahd Industrial Port at Yanbu on the Red Sea coast. (Source: Trade Arabia)
- Jada Fund of Funds, a division of the Saudi sovereign wealth fund PIF, has committed to investing in the Bahrain-based group's USD 500mn Saudi Pre-IPO growth fund, according to Investcorp, a renowned worldwide alternative investment business. (Source: Trade Arabia)
- Experts at an event praised the Gulf region's dedication to a futuristic and sustainable vision for the development of ports and supply chain systems while highlighting the region's rapidly expanding logistics industry. (Source: Trade Arabia)
- Saudi Arabia has witnessed a surge in the ranking of both its aviation and maritime networks, reflecting a boost in the Kingdom's global connectedness. (Source: Arab News)
- The local government of AlUla in Saudi Arabia has hired a worldwide power management specialist to provide smart and renewable energy solutions for its infrastructure and buildings. As a result, AlUla is on its way to becoming a sustainable tourism destination. (Source: Arab News)
- In an effort to increase local content and in-country value, the Oman Investment Authority and the SMEs Development Authority signed a MoC. The cooperation programmed involves launching a financing scheme managed by the SMEs Development Authority. (Source: Times of Oman)
- ▶ The Oman Electricity Transmission Company (OETC)'s (Ba3) rating was recently upgraded to (Ba2) with a positive outlook by Moody's Ratings, which indicates the company's strong financial performance and competitive position in the market. (Source: Times of Oman)
- Kuwait has reached an agreement with Turkish military company Baykar to purchase its TB2 drones for USD 367mn through direct discussions between the two countries, according to a statement from the Kuwaiti army. (Source: Gulf News)

QATAR NEWS

- According to Fahad Ali al-Kuwari, senior manager of Investor Relations at the Investment Promotion Agency Qatar, Qatar's plan for establishing public-private partnerships would be crucial in luring foreign direct investments to the nation. (Source: The Peninsula)
- ▶ The June issue of Forbes Middle East featured a list of the top companies in the area that included 16 companies listed on the Qatari stock exchange, these companies have boosted their total net revenue and profits when compared to the same period last year, despite rising inflation and global uncertainty, with the banking and financial services industries topping the list. (Source: Gulf News)
- A significant onshore financial and commercial hub in the area, the Qatar Financial Centre, has introduced "Ask QFC," powered by ChatGPT of Azure OpenAl Service. It is a chatbot that may be used to engage with the QFC website and client portal, improving the user experience. (Source: The Peninsula)
- The Republic of Suriname and the State of Qatar have signed an agreement for aviation services. The arrangement is part of a larger plan to link Qatar with other similar accords to expand the number of international locations that the country's airline may fly to. (Source: Gulf News)

البنك التجاري للخدمات المالية (ذ.م.م.) ص.ب ٢٣٣٣، الدوحة، قطر هاتف: ٩٧١٢ ع٩٧٤ ع٩٧٠ فاكس: ٩٧٧٨ ع٩٧٤ ع٩٧٨



June 15, 2023

FX RATES

Currencies	Value	Currencies
EUR/USD	1.0873	USD/QAR
USD/JPY	139.9700	EUR/QAR
GBP/USD	1.2700	JPY/QAR
USD/CHF	0.9010	GBP/QAR
USD/CAD	1.3327	CHF/QAR
AUD/USD	0.6796	CAD/QAR
NZD/USD	0.6198	AUD/QAR
USD/INR	81.4500	INR/QAR
USD/TRY	23.5483	TRY/QAR
USD/ZAR	18.3304	ZAR/QAR
USD/BRL	4.8146	BRL/QAR

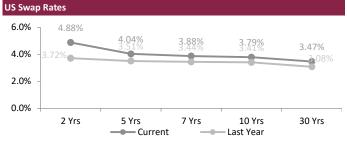
Currencies	Value
USD/QAR	3.6424
EUR/QAR	3.9560
JPY/QAR	0.0260
GBP/QAR	4.6226
CHF/QAR	4.0426
CAD/QAR	2.7341
AUD/QAR	2.4743
INR/QAR	0.0447
TRY/QAR	0.1547
ZAR/QAR	0.1987
BRL/QAR	0.7565

Source: Refinitiv Eikon

INTERBANK OFFERING & US SWAP RATES

Duration	Overnight	1 Week	1 Month	3 Month	1 Year
LIBOR	5.07	0.08	5.19	5.55	5.80
EURIBOR	(0.65)	3.13	3.33	3.53	3.94
QAIBOR	5.58	5.63	5.75	5.95	6.08
SAIBOR	5.60	5.52	5.66	5.96	5.88
EIBOR	4.81	5.12	5.23	5.14	5.40
BMIBOR	5.80	6.03	6.75	6.54	6.53
KIBOR	2.38	3.63	3.94	4.19	4.69

Source: Refinitiv Eikon



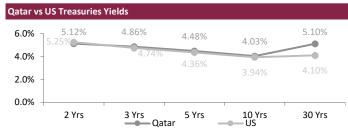
Source: Refinitiv Eikon

FX Commentary

The USD slid on Wednesday after the Federal Reserve held interest rates steady, as expected, but signaled that borrowing costs will increase by another 50 BPS by end-December. The US Dollar index was down 0.4% at 102.93.

The EUR/USD traded up 0.5% at 1.0843 head of the release of the eurozone industrial production data for April. The GBP/USD went up 0.5% at 1.2670 as UK GDP grew by 0.2% month-on-month in April. The USD/JPY traded down 0.2% at 139.97 ahead of Friday's Bank of Japan meeting. The USD/CNY traded down 0.1% at 7.1636. The USD/CAD went up 0.1% at 1.3327. The risk-sensitive AUD/USD traded up 0.5% at 0.6796 and the NZD/USD traded up 0.8% at 0.6198.

SOVEREIGN YIELD CURVES & CDS SPREAD



Source: Refinitiv Eikon, Investing.com

5 Years CDS	Spread	6M Change
US	29.7	4.7
UK	25.6	(0.6)
Germany	13.5	(5.5)
France	25.0	(2.5)
Italy	92.6	(37.0)
Greece	72.3	(55.6)
Russia	13,775.2	0.0
Japan	18.2	(7.0)

5 Years CDS	Spread 6N	1 Change
Turkey	491.2	(25.8)
Brazil	189.9	(57.6)
Egypt	1,397.8	595.1
Abu Dhabi	38.6	(7.6)
Bahrain	248.2	29.4
Dubai	80.1	(7.0)
Qatar	35.6	(11.6)
Saudi Arabia	58.1	(0.6)

Source: Refinitiv Eikon, worldgovernmentbonds.com

ECONOMIC CALENDAR

Time	Country	Event	Period	Survey	Prior
12:00	Euro Zone	Total Trade Balance SA	Apr	NA	17.00B
13:00	Euro Zone	Reserve Assets Total	May	NA	1,120.80B
15:15	Euro Zone	ECB Refinancing Rate	Jun	4.00%	3.75%
15:15	Euro Zone	ECB Deposit Rate	Jun	3.50%	3.25%
15:30	US	Import Prices YoY	May	NA	-4.8%
15:30	US	Initial Jobless Clm	10 Jun, w/e	250k	261k
15:30	US	Philly Fed Business Indx	Jun	-13.5	-10.4
15:30	US	Retail Sales MoM	May	-0.1%	0.4%
16:15	US	Industrial Production MoM	May	0.1%	0.5%
19:00	Russia	GDP YoY Quarterly Revised	Q1	-1.9%	-1.9%

Source: Refinitiv Eikon

البنك التجاري للخدمات المالية (ذ.م.م.) ص.ب ٢٣١٣، الدوحة، قطر هاتف: ٩٥٥٢ ع٩٧٤+ فاكس: ٩٧٧٤ ١٩٥٧،



June 15, 2023

QSE MAIN FINANCIAL INDICATORS (as on 14th June 2023)

Company	QSE IVIAIN FINANCIAL	Dividend Yield	P/B Ratio	P/E Ratio	EPS	BV/Share	Stock Price	
ONA 3.68 1.48 1.076 1.44 1.13 16.29 QNB Logar Islamic Bank 3.45 1.60 11.06 1.62 1.51 11.51 Lacy Comm. Bank of Qatar 4.24 1.00 9.27 0.62 6.31 5.90 1.90 Donb Bank 4.05 0.36 8.73 0.25 4.54 1.61 1.24 1.60 2.62 3.13 3.96 1.63 1.83 1.83 0.93 3.13 3.96 1.63 1.83 1.83 0.02 3.13 3.96 1.61 1.62 1.62 1.75 1.62 0.64 4.00 1.01 1.02 2.66 2.60 <th>Company</th> <th></th> <th></th> <th></th> <th></th> <th></th> <th></th> <th>Company</th>	Company							Company
العديد	QNB							QNB
Comm. Bank of Qatar 4,24 1,00 9,7 0,62 6,31 5,90 1,50	Qatar Islamic Bank			11.06	1.62	11.54		
Doha Bank			1.00		0.62	6.31	5.90	
العلي العلم	Doha Bank	4.65	0.36	8.73	0.25	4.54	1.61	
العلي العلم	Ahli Bank	5.05	1.32	13.63	0.29	3.13	3.96	الاهلى
Rayan (3.82 1.03 1.959 0.14 2.59 2.62 (אַרַיַּצַר (אַרַיַּצַר (אַרַיַּצַר (אַרַיַּצַר (אַרַיַּצַר (אַרַיַּצַר (אַרַיַּצַר (אַרַיַ) (אַרַיַ) (אַרַיַ) (אַרַיַ) (אַרַיַ) (אַרַיַ) (אַרַ) (אַרַיַ) (אַרַ) (אַרַיַ) (אַרַ) (אַרַיַ) (אַרַ) (אַרַיַ) (אַרַיַ) (אַרַיַ) (אַרַיַ) (אַרַ) (אַרַ) (אַרַיַ) (אַרַרַ) (אַר	Intl. Islamic Bank	3.93	1.75	15.60	0.64	6.00	10.18	
National Leasing 3.55 0.66 2.036 0.04 1.32 0.84 الإحلاق	Rayan	3.82	1.03	19.59	0.14	2.59	2.62	
المهدا العالم ا	Qatar First Bank (QFC)	0.00	1.38	20.58	0.07	1.17	1.42	الأول QFC
Data	National Leasing	3.56	0.66	20.36	0.04	1.32	0.84	الاجارة
Inma 0.88 2.16 68.06 0.17 2.67 5.66 أيدال Bahss & Financial Services 3.76 1.23 11.28 0.77 5.00 Bahss & Financial Services 3.76 1.23 11.28 0.77 5.00 18.90 18.90 19.90 2.36 18.90 19.90 2.36 18.90 19.90 1.43 0.72 0.76 1.43 0.72 0.76 1.44 0.72 0.76 1.44 0.74 0.74 0.74 0.74 0.74 0.74 0.74 0.74 0.74 0.74 0.74 0.75 0.75 0.75 0.75 0.00 0.75 0.00 0.75 0.00 0.75 0.00 0.00 0.75 1.00 0.74 0.78 0.78 0.78 0.78 0.78 0.78 0.78 0.78 1.60 0.70 0.70 0.70 0.70 0.70 0.70 0.70 0.70 0.70 0.70 0.70 0.70 0.70 0.70 0.70 0.70 </td <td>Dlala</td> <td></td> <td>1.51</td> <td>0.00</td> <td>-0.14</td> <td>0.70</td> <td></td> <td>دلالة</td>	Dlala		1.51	0.00	-0.14	0.70		دلالة
Banks Francial Services 3.76 1.23 11.28 0.77 5.20 1.29	Qatar Oman	0.00	0.89	73.15	0.01	0.82	0.70	قطروعمان
Zad Holding Company 4.22 2.98 20.82 0.68 4.47 13.99 نام العاليات Oatar German co. Med 0.00 7.85 7.75 az 0.01 30.3 2.36 العاليات Hallallish 0.00 0.58 15.13 0.05 1.24 0.72 Ayal Hallallish Medicare 3.89 1.94 25.33 0.28 3.70 6.75 1.04 Lucilian 1.06 1.08 9.25 1.06 1.08 1.02 3.06 1.04 1.02 3.06 1.04 1.02 3.06 1.08 9.25 1.06 1.08 1.02 3.06 1.08 1.08 9.25 1.06 1.08 1.02 3.06 1.08 9.25 1.06 1.08	Inma			68.06		2.67	5.66	
Datar German Co. Med 0.00 7.85 77.82 0.01 0.30 2.36 1.44 1.44 1.45 1.4	Banks & Financial Services	3.76	1.23	11.28	0.77	5.20		البنوك والخدمات المالية
Salam International السلام (200 0.58 15.13 0.05 1.24 0.72 0.74 0.75 0	Zad Holding Company							
Medicare 3.89 1.94 23.53 0.28 3.70 6.75 ألجالية المسابحاء (Cinema 1.96 1.49 59.44 0.04 2.12 3.06 1.08 2.23 3.06 1.08 2.25 16.06 2.34 1.08 2.23 3.06 2.03 1.08 2.25 16.06 2.34 1.08 2.25 16.06 2.34 1.08 2.25 1.00 0.03 1.03 1.08 2.23 1.08 2.25 1.00 0.00 0.04 1.18 1.54 1.08 1.33 1.08	Qatar German Co. Med							
السياد السياد المهاد ا	Salam International							
ولاء المسلحة العالمة العالم	Medicare							
Widam 0.00 2.56 0.00 -0.34 1.08 2.38 -2.	Cinema							
Mannai Corp. 1.71 2.79 0.00 0.60 2.16 5.84 1.52 1.48 1.52 1.48 1.52 1.48 1.52 1.48 1.52 1.48 1.52 1.52 1.48 1.52 1.52 1.48 1.52 1.52 1.48 1.52 1.52 1.48 1.52	•							
Al Meera								
البلدياً الإسلام المعالمة الم	•							
Consumer Goods & Services 4.26 1.74 17.72 0.25 3.22 3.71 2.85 Ind. Marf. Co. 4.56 0.78 8.49 0.32 3.71 2.85 Ind. Marf. Co. 4.56 0.78 8.49 0.35 4.71 4.09 Industries (actual Company) 9.43 1.93 9.69 1.46 6.94 11.66 Industries (actual Company) 0.00 1.71 2.11 0.11 1.14 2.30 Inchestors 0.00 1.71 2.11 0.11 1.14 2.30 1.06 Septing (Septing Company) 5.46 1.36 11.26 1.55 13.75 17.40 1.06 Jamal 5.82 0.71 14.96 0.06 1.25 0.86 1.06 1.06 1.06 1.94 1.89 1.00 1.01 1.41 1.18 1.18 1.18 1.18 1.18 1.18 1.18 1.18 1.18 1.18 1.18 1.18 1.18 1.18 <td></td> <td></td> <td></td> <td></td> <td></td> <td></td> <td></td> <td></td>								
Ind. Manf. Co. 4,56 0.78 8.49 0.32 3.71 2.85 Hexal Multimation (Companies) National Cement Co. 7.34 0.91 12.50 0.35 4.71 4.09 Humbrand multimatic Gatar 9.43 1.93 9.69 1.46 6.94 11.66 1.66 6.94 11.66 6.94 11.66 6.94 11.66 6.94 11.66 6.94 11.66 6.94 11.66 6.94 11.66 6.94 11.66 6.94 11.66 6.94 11.66 6.94 11.66 6.94 11.66 6.94 11.66 6.94 11.66 6.94 11.67 11.66 11.66 6.94 11.64 12.30 0.06 12.57 17.00 12.03 0.06 1.25 0.86 0.06 1.16 12.7 14.96 0.06 1.25 0.86 0.06 1.00 0.01 1.03 0.01 1.03 0.01 1.03 0.01 0.03 0.03 0.04 1.04 1							1.54	•
National Cement Co. 7.34 0.91 12.50 0.35 4.71 4.09 الأستثني (المستثني) Industries Qatar 9.43 1.93 9.69 1.46 6.94 11.66 12.30 mail of the persons 0.00 1.71 21.11 0.11 1.41 2.30 mail of the persons 0.00 1.71 21.11 0.11 1.41 2.30 0.06 1.25 0.86 0.06 1.25 0.86 0.06 1.25 0.86 0.06 1.25 0.86 0.06 1.25 0.86 0.08 0.06 1.25 0.86 0.06 1.25 0.86 0.06 1.25 0.86 0.06 1.22 0.86 0.88 0.06 1.22 0.86 0.88 0.08 1.88 1.84 1.89 1.84 1.89 1.84 1.89 1.84 1.84 1.85 0.16 1.22 1.46 0.00 0.06 1.06 1.21 1.41 1.11 1.11 1.11 1.11 1.11 1.11								
المناعات فطر المناعات العلم المناعات العلم المناعات العلم المناعات العلم المناعات ا								
The Investors 0.00 1.71 21.11 0.11 1.41 2.30 العستئمرين 1.51 [Electricity & Water 5.46 1.36 11.26 1.55 13.75 17.40 المعادلة 1.52 0.86 المعادلة 1.55 13.75 17.40 المعادلة 1.55 13.75 17.40 المعادلة 1.55 13.75 17.40 المعادلة 1.55 13.75 17.40 المعادلة 1.55 17.40 المعادلة 1.								
Electricity & Water 5.46 1.36 11.26 1.55 13.75 17.40 0.40 Aamal 5.82 0.71 14.96 0.06 1.25 0.86 0.14 Gulf International 5.29 1.00 12.03 0.16 1.94 1.89 1.81 Investment Holding 0.00 1.71 21.11 0.11 1.41 2.30 1.66 OAMCO 6.16 1.27 10.57 0.16 1.22 1.46 0.00 OAMCO 6.16 1.27 10.57 0.16 1.22 1.46 0.00 OAMCO 6.16 1.27 10.57 0.16 1.22 1.46 0.00 0.06 1.50 0.08 2.68 1.40 0.28 0.00 0.28 0.00 2.60 2.00 2.40 2.30 2.15 0.00 0.01 0.01 2.01 0.01 0.01 0.01 0.01 0.01 0.01 0.01 0.01 0.01 0.00 0.01	·							•
Aamal 5.82 0.71 14.96 0.06 1.25 0.86 آساليليوليوليوليوليوليوليوليوليوليوليوليولي								-,-
Gulf International 5.29 1.00 12.03 0.16 1.94 1.89 1.98 Mesaleed 5.55 1.53 15.63 0.14 1.39 1.98 1.98 Industrials 0.00 1.71 21.11 0.11 1.41 2.30 1.46 GAMCO 6.16 1.27 10.57 0.16 1.22 1.46 2.30 Industrials 7.48 1.34 10.85 0.38 2.68 1.20 2.31 1.34 1.02 2.40 2.34 2.34 1.34 1.08 0.02 2.40 2.34 2.34 1.34 1.08 0.02 2.40 2.34 2.34 2.40 2.34 2.34 2.40 2.34 2.34 2.40 2.34 2.40 2.34 2.40 2.34 2.40 2.34 2.40 2.40 2.40 2.40 2.40 2.40 2.40 2.40 2.40 2.40 2.40 2.40 2.40 2.40 2.40 2.40	•							
Mesaieed 5.55 1.53 15.63 0.14 1.39 1.98 سيعيد Investment Holding 0.00 1.71 21.11 0.11 1.41 2.30 Danial (labiyation) Investment Holding 0.00 1.71 21.11 0.11 1.41 2.30 1.46 1.44								
المنامر القابضية المراحية المعافرة المعافرة المراحية المعافرة الم								_
QAMCO 6.16 1.27 10.57 0.16 1.22 1.46 فاكون الطيعات Industrials 7.48 1.34 10.85 0.38 2.68 Legular Cadar Insurance 0.00 0.96 25.69 0.02 2.40 2.34 2.34 Education Insurance 6.98 0.96 8.08 0.20 2.30 2.15 3.41 Heller Insurance 0.00 0.26 0.00 -0.61 5.19 1.36 4.41 Alkhaleej Takaful 3.43 1.37 12.94 0.20 2.16 2.92 2.41 Islamic Insurance 5.20 3.12 11.71 0.73 3.04 8.65 3.42 Islamic Insurance 5.20 3.12 11.71 0.73 3.04 8.65 3.42 Islamic Insurance 5.20 3.12 11.71 0.73 3.04 6.65 3.11 4.01 4.02 2.00 14.38 0.24 1.62 3.11 4.01 4.02								
Industrials 7.48 1.34 10.85 0.38 2.68 Qatar Insurance 0.00 0.96 25.69 0.02 2.40 2.34 2.34 Bad 0.00 0.96 25.69 0.02 2.30 2.15 3.43 Interior Insurance 0.00 0.26 0.00 -0.61 5.19 1.36 1.36 Alkhaleej Takaful 3.43 1.37 12.94 0.20 2.16 2.92 1.51 Islamic Insurance 5.20 3.12 11.71 0.73 3.04 8.65 1.50 Islamic Insurance 5.20 3.12 11.71 0.73 3.04 8.65 1.51 Islamic Insurance 5.20 3.12 11.71 0.73 3.04 8.65 3.11 Insurance 1.50 0.83 0.00 0.01 2.33 1.11 Insurance 1.50 0.83 0.00 0.01 2.33 1.11 1.11 1.14 1.19 1.14 1.19 1.14 1.19 1.14 <	•							
Qatar Insurance 0.00 0.96 25.69 0.02 2.40 2.34 2.34 Doha Insurance 6.98 0.96 8.08 0.20 2.30 2.15 3.15 General Insurance 0.00 0.26 0.00 -0.61 5.19 1.36 1.36 Islamic Insurance 3.43 1.37 12.94 0.20 2.16 2.92 2.90 Islamic Insurance 5.20 3.12 11.71 0.73 3.04 8.65 3.11 Village Insurance QLM 4.02 2.00 14.38 0.24 1.62 3.11 Village Insurance 1.50 0.83 0.00 0.01 2.33 1.11 1.10							1.46	
Doha Insurance 6.98 0.96 8.08 0.20 2.30 2.15 1.36 1.40							2.24	
General Insurance 0.00 0.26 0.00 -0.61 5.19 1.36 1.36 العامة Alkhaleej Takaful 3.43 1.37 12.94 0.20 2.16 2.92 2.92 letter product of the product of th								
Alkhaleej Takaful 3.43 1.37 12.94 0.20 2.16 2.92 2.92 Islamic Insurance 5.20 3.12 11.71 0.73 3.04 8.65 الاسلامية QLM 4.02 2.00 14.38 0.24 1.62 3.11 3.11 كوا ل إم Insurance 1.50 0.83 0.00 0.01 2.33 1.11 1.19 1.11 United Dev. Company 4.62 0.38 10.64 0.11 3.14 1.19 1.11 1.11 Barwa 6.71 0.49 8.87 0.29 5.47 2.61 1.15 1.12 Ezdan Holding 0.00 0.91 1265.93 0.00 1.26 1.15 2.11 Mazaya 0.00 0.93 24.05 0.04 0.88 0.83 0.83 0.83 Real Estate 4.61 0.48 11.65 0.05 1.90 1.075 Ooredoo Vodafone Qatar 5.48 1.70 14.61 0.12 1.14 1.83 0.07 0oredoo Vodafone Qatar 5.48 1.70 14.61 0.12 1.14 1.83 0.14 1.15 0.14 1.15 0.14 1.1								
الإسلامية العاشرة الع								
QLM 4.02 2.00 14.38 0.24 1.62 3.11 كيوال إم التأمين Insurance 1.50 0.83 0.00 0.01 2.33 Linted Dev. Company 4.62 0.38 10.64 0.11 3.14 1.19 3.14 1.19 United Dev. Company 4.62 0.38 10.64 0.11 3.14 1.19 3.14 1.19 Hear Wa 6.71 0.49 8.87 0.29 5.47 2.61 3.11 3.14 1.19 Ezdan Holding 0.00 0.91 1265.93 0.00 1.26 1.15 3.14 1.15 3.14 1.15 3.14 1.15 3.23 3.24 0.00 1.26 1.15 3.23 0.00 1.26 1.15 3.23 0.00 1.26 1.15 3.23 0.00 1.26 1.15 3.23 0.24 0.00 0.93 24.05 0.04 0.88 0.83 0.83 0.00 1.00 3.20 0.00 0.05 1.90 1.07 0.07 0.07 0.07 0.07 0.07 0.07 0.07 0.07 0.07 0.07 0.07 0.07 0.07 0.07 0.07 0.07 0.07 0.07	•							
Insurance 1.50 0.83 0.00 0.01 2.33 United Dev. Company 4.62 0.38 10.64 0.11 3.14 1.19 1.19 Horzed Holding 6.71 0.49 8.87 0.29 5.47 2.61 2.61 Might Holding 0.00 0.91 1265.93 0.00 1.26 1.15 1.15 Mazaya 0.00 0.93 24.05 0.04 0.88 0.83 0.83 Meal Estate 4.61 0.48 11.65 0.05 1.90 10.75 Ooredoo Ooredoo 4.00 1.40 12.94 0.74 7.59 10.75 Ooredoo Vodafone Qatar 5.48 1.70 14.61 0.12 1.14 1.83 1.70 11.61 0.12 1.14 1.83 1.70 11.61 0.89 14.12 10.38 1.70 11.61 0.89 14.12 10.38 1.70 10.75 <								
United Dev. Company 4.62 0.38 10.64 0.11 3.14 1.19 المتحدة للتنمية Barwa 6.71 0.49 8.87 0.29 5.47 2.61 0.02 Ezdan Holding 0.00 0.91 1265.93 0.00 1.26 1.15 1.15 Mazaya 0.00 0.93 24.05 0.04 0.88 0.83 0.83 Real Estate 4.61 0.48 11.65 0.05 1.90 1.90 0.75 Ooredoo Vodafone Qatar 5.48 1.70 14.61 0.12 1.14 1.83 0.75 Ooredoo Vodafone Qatar 5.48 1.70 14.61 0.12 1.14 1.83 1.75 Ooredoo Vodafone Qatar 4.38 1.45 13.23 0.44 3.92 1.12 1.038 1.12 1.038 1.12 1.038 1.12 1.038 1.12 1.038 1.12 1.038 1.12 1.038 1.12 1.038 1.03 1.12 1.038 1.04 1.04 1.04 1.04 1.04 1.04 1.04 1.04 1.04 1.04 1.04 1.04 1.04 1.04 1.04 1.04 1.04 1.0	•						3.11	
Barwa 6.71 0.49 8.87 0.29 5.47 2.61 эрун (станува) Ezdan Holding 0.00 0.91 1265.93 0.00 1.26 1.15 1.15 Mazaya 0.00 0.93 24.05 0.04 0.88 0.83 0.83 Acel Estate 4.61 0.48 11.65 0.05 1.90 10.75 Ooredoo Vodafone Qatar 5.48 1.70 14.61 0.12 1.14 1.83 1.70 10.75 0.74 1.14 1.83 1.70 10.75 0.74 1.14 1.83 1.75 10.75 0.74 1.75 0.74 1.75 0.74 1.75 0.75 0.77 0.75 0.75 0.77 0.75 0.75 0.77 0.75 0.75 0.77 0.75 0.75 0.77 0.75 0.75 0.77 0.75 0.75 0.77 0.75 0.75 0.77 0.75 <td></td> <td></td> <td></td> <td></td> <td></td> <td></td> <td>1 19</td> <td></td>							1 19	
Ezdan Holding 0.00 0.91 1265.93 0.00 1.26 1.15 1.15 Mazaya 0.00 0.93 24.05 0.04 0.88 0.83 0.83 Real Estate 4.61 0.48 11.65 0.05 1.90 10.75 Ooredoo Vodafone Qatar 5.48 1.70 14.61 0.12 1.14 1.83 0.04 1.83 1.02 1.14 1.83 1.02 1.038 1.02 1.038 1.038 1.02 1.038 1.02 1.038 1.03	, ,							
Mazaya 0.00 0.93 24.05 0.04 0.88 0.83 0.83 Real Estate 4.61 0.48 11.65 0.05 1.90 1.90 00 oredoo Ooredoo 4.00 1.40 12.94 0.74 7.59 10.75 Ooredoo Vodafone Qatar 5.48 1.70 14.61 0.12 1.14 1.83 1.83 1.45 13.23 0.44 3.92 14.12 10.38 14.12 10.38 1.14 1.161 0.89 14.12 10.38 1.12 10.38 1.12 10.38 1.12 10.38 1.12 10.38 1.12 10.30 1.12 10.30 1.12 10.30 1.12 10.30 1.12 10.30 1.12 10.30 10.31								
Real Estate 4.61 0.48 11.65 0.05 1.90 1.90 Ooredoo 4.00 1.40 12.94 0.74 7.59 10.75 Ooredoo Vodafone Qatar 5.48 1.70 14.61 0.12 1.14 1.83 1.83 Vodafone Qatar 4.38 1.45 13.23 0.44 3.92 1.038 1.04 Vodafone Qatar Navigation 3.37 0.74 11.61 0.89 14.12 10.38 1.038 Gulf warehousing Co 2.90 0.91 8.32 0.41 3.81 3.45 3.45 Nakilat 3.26 2.04 15.22 0.26 2.03 3.99 3.99 Transportation 3.30 1.12 13.05 0.37 4.07 4.07	•							
Ooredoo 4.00 1.40 12.94 0.74 7.59 10.75 Ooredoo Vodafone Qatar 5.48 1.70 14.61 0.12 1.14 1.83 1.83 1.45 13.23 0.44 3.92 1.14							0.03	
Vodafone Qatar 5.48 1.70 14.61 0.12 1.14 1.83 1.83 Telecoms 4.38 1.45 13.23 0.44 3.92 1.04 1.05 1.07 4.07 1.08 1.18 1.18 1.18 1.18 1.18 1.18 1.18 1.18 1.18 1.18 1.18 1.18 1.18 1.18 1.18 1.18 1.18 1.12 1.18 1.12 1.14 1.14 1.18 1.18 1.12 1.18 1.14 1.18 1.12 1.18 1.12 1.18 1.14 1.18 1.12 1.18 1.14 1.18 1.12 1.18 1.14 1.18 1.12 1.18 1.12 1.18 1.12 1.14 1.18 1.14 1.18 1.18 1.12 1.14 1.18 1.12 1.18 1.12 1.12 1.18 1.12 1.14 1.12 1.14 1.12 1.14 1.12 1.12 1.12 1.12 1.12 <th< td=""><td></td><td></td><td></td><td></td><td></td><td></td><td>10.75</td><td></td></th<>							10.75	
Telecoms 4.38 1.45 13.23 0.44 3.92 Qatar Navigation 3.37 0.74 11.61 0.89 14.12 10.38 Gulf warehousing Co 2.90 0.91 8.32 0.41 3.81 3.45 Nakilat 3.26 2.04 15.22 0.26 2.03 3.99 Transportation 3.30 1.12 13.05 0.37 4.07								
Qatar Navigation 3.37 0.74 11.61 0.89 14.12 10.38 14.12 Gulf warehousing Co 2.90 0.91 8.32 0.41 3.81 3.45 3.45 Nakilat 3.26 2.04 15.22 0.26 2.03 3.99 3.99 Transportation 3.30 1.12 13.05 0.37 4.07 4.07	· · · · · · · · · · · · · · · · · · ·						2.00	الاتصالات
Gulf warehousing Co 2.90 0.91 8.32 0.41 3.81 3.45 0.41 Nakilat 3.26 2.04 15.22 0.26 2.03 3.99 0.41 Transportation 3.30 1.12 13.05 0.37 4.07 4.07							10.38	الملاحة
Nakilat 3.26 2.04 15.22 0.26 2.03 3.99 Transportation 3.30 1.12 13.05 0.37 4.07	· ·							
Transportation 3.30 1.12 13.05 0.37 4.07								ناقلات
INIATKET 2./3 2.1/ 18./ <u>/ U.31 2./1</u>	Market	2.73	2.17	18.77	0.31	2.71		

Source: Refinitiv Eikon; Note: The above-mentioned indicators were calculated according to the latest reliable financial data.

DISCLAIMER

It is understood that any opinions expressed by Commercial Bank Financial Services or its affiliates as to the commentary, market information, and future direction of prices of specific securities reflects the views of the individual analyst who issued them, and not necessarily represent the views of Commercial Bank Financial Services or its affiliates in any way. In no event shall CBFS or its affiliates have any liability for any direct or indirect losses incurred in connection with any decision made, action or inaction taken by any party in reliance upon the information provided in this materials or for any delays, inaccuracies, errors in, or omissions of the said information.



Contact: Commercial Bank Financial Services Dealing Room +974 - 44495050 www.cbfin.ga